

# Investor presentation January 2023

https://www.karbonhomes.co.uk/corporate/

Providing a strong foundation for life



For the purposes of the following disclaimer, references to "this presentation" shall mean these This presentation does not constitute a prospectus or offering documents in whole or in part presentation slides (and any printed copies of them) and shall be deemed to include references and it is superseded by the final version of a prospectus or offering documents relating to any to any related speeches made by or to be made by the management of the Karbon Homes proposed transactions. Recipients of this presentation who intend to apply for securities issued Group (the "Group"), any questions and answers in relation thereto and any other related verbal by a member of the Group are reminded that any application must be made solely on the basis of any information contained in the final version of the prospectus or offering documents, which or written communications. may be materially different from the information contained in this presentation. No reliance may This presentation may only be communicated or caused to be communicated in the United be placed for any purpose whatsoever on the information or opinions contained in this Kingdom to persons who have professional experience in matters relating to investments falling presentation or on its completeness. within Article 19(5) of the Financial Services and Markets Act 2000 (Financial Promotion) Order 2005, as amended (the "Order") or high net worth entitles who fall within Articles 49(2)(a) to (d) This presentation may contain certain statements, statistics and projections that are or may be of the Order (all such persons being referred to as "relevant persons"). Any investment or forward-looking. The accuracy and completeness of all such statements, is not warranted or investment activity to which this presentation relates is available only to relevant persons and will guaranteed. By their nature, forward looking statements involved risk and uncertainty because be engaged only with relevant persons. Persons who are not relevant persons should not remain they relate to events and depend on circumstances that may occur in the future. Although the present for, or rely on, this presentation. Group believes that the expectations reflected in such statements are reasonable, no assurance

This presentation is being directed at you solely in your capacity as a relevant person (as defined above) for your information and may not be reproduced, redistributed or passed on to any other person or published, in whole or in part, for any purpose, without the prior written consent of the Group.

The information in this document is confidential and subject to change without notice, its accuracy is not guaranteed, and it may be incomplete and is condensed. The information contained in this presentation is subject to updating, completion, revision or change, verification and amendment without notice. No representation or warranty, express or implied, is made by or on behalf of the Group or any of its board members, directors, officers or employees or any other person as to the accuracy, completeness or fairness of the information or opinions contained in this presentation and no responsibility or liability is accepted for any such information or opinions save that nothing in this paragraph shall exclude liability for any representation or warranty made fraudulently.



### Disclaimer

representation or warranty can be given that such expectations will provide to be correct. These are a number of factors which could cause actual results and developments to differ materially from those expressed or implied by such forward-looking statements.

Nothing in this presentation should be construed as a recommendation or advice to invest in any securities. You should make your own independent evaluation of the proposed transaction. This presentation does not constitute or form part of any offer or solicitation or invitation to any person to acquire any securities from any member of the Group in any jurisdiction.





- **Introduction and highlights** 1. 2. Operational performance
- 3. Development and assets
- 4. Financial performance
- 5. Funding and treasury



### Contents





# Introduction and highlights



### **Presenting team**



#### **Paul Fiddaman Group Chief Executive**

Paul trained as an accountant with Price Waterhouse and qualified in 1990.

Prior to the creation of Karbon Homes, Paul served as Chief Executive of the Isos Group.

He also holds leading roles within the housing sector including Chair of the Northern Housing Consortium, a member of the North of Tyne Housing and Land Board and a board member of Placeshapers, the national network of communitybased social housing providers.



Scott (FCA) started his career with KPMG before moving into senior finance and management roles in the housebuilding sector.

He spent 10 years at Barratt Homes North East as Finance Director and then Managing Director before taking the position as Group Finance Director at the £230million turnover Storey Homes.

Scott joined Karbon in February 2020, and is responsible for Finance, ICT and People and Organisational Development.

Scott is a member of the National Housing Federation's Housing Statement of Recommended Practices working party, and an audit committee member of Prosper Procurement Limited, a strategic business consultancy.







#### **Andrew Thompson** Assistant Director of Treasury

Andrew is a Chartered Certified Accountant (FCCA).

Formerly the Head of Finance at Derwentside Homes in 2015, Andrew was heavily involved in the process of amalgamation to form Karbon Homes in April 2017.

As Karbon's Assistant Director of Treasury, Andrew led on its inaugural £250m public bond in 2018, and more recently, the project to produce Karbon's ESG report against The Good Economy's sustainability reporting standard.

Andrew also holds a Board position at Durham Aged Mineworkers Homes Association, the largest almshouse charity in the UK, and is the Chair of a school charitable trust.





Own or manage 30,000 homes, housing over 60,000 people



£4.5 million in income gains for our

customers



Supported over

**171 residents** into employment and training in the last year



**£155 million** annual turnover and

assets worth

£995 million

karbon homes

## **Our impact**

463 new homes completed, an investment of £67.7m million



We employ 900+

people who are all on the living wage or above

94,430

home repairs completed £56.2

Provided benefit, money and debt advice to


### million invested in home improvements

customers

Aiming to deliver 4.000

new affordable homes

by March 2028, with 2,200 via our Strategic Partnership with Homes England



Invested almost £268,400 in 70 community projects last year



6

### **Environmental, Social and Governance (ESG)**

Here are some highlights from our second year of reporting against the Sustainability Reporting Standard for Social Housing. The full report for 2021/22 is available here

### Social



Levelling up the workforce: our New Start programme was launched, seeing 73 Karbon residents undertake paid work placements. 31 of these have led to permanent roles with employers



#### Our rents are

lower than the market rate, with an average weekly rent of £78

Our overall customer satisfaction sits at



Our Money Matters Team helped 4,724 customers with money advice and support, generating income gains totalling £4.5m

Our 'better health at work' scheme achieved **Gold status** 



Our variety of resident involvement and scrutiny groups undertook almost 400 hours of voluntary work during the year, ensuring our customer voice is heard at all levels



Achieved a Net Promoter Score (NPS) from our customers of +49.9



#### Tackling fuel poverty:

Awarded grants to 184 customers with fuel poverty issues. Supported customers via our Money Matters Team to access other energy support and discount schemes





### Governance

All colleagues are paid at the Real Living Wage or above



Apply a minimum of

social value weighting in our procurement processes

Won 'Large company of the year' at the County Durham Together Awards 2021





Retained the highest possible rating from the Regulator of Social Housing (RSH) at G1/V1

#### **Follow the National Housing** Federation's Code of **Governance 2020**

Invested heavily in a variety of colleague wellbeing initiatives, including the free use of the app Headspace and a subsidised cash health plan



**Ongoing investment in Modern Methods of Construction (MMC) products including the piloting** of energy efficiency measures in some of our sites

Household pollutants: we conduct stock condition surveys on a five year rolling basis to ensure 100% compliance with Decent Homes Standards. We also use the Housing Health and Safety Rating System (HHSRS) to assess and protect against issues of damp and mould.



We've invested on over 1,300 specific 'fabric first' refurbishments in 21/22, generating an estimated saving of 1,500 tonnes of  $CO_{2}$ 



All new Homes are built at EPC Rating B, or above



Engaged 95% of our customers on energy efficiency (SHIFT)





7



Part of the **Karbon** family

1,800 Byker Community Trust (BCT) homes transferred in April 2021, since then we've:

- Progressed with improvements within our 'Community Pledge' including:
  - Replaced 536 bathrooms and showers
  - Refurbished almost 150 Kitchens
  - Continued significant investment in communal stairwells, external landscaping and refurbishment of the district heating system.
- Retained our customer service excellence accreditation.
- Maintained high colleague engagement with an Employee Net Promoter Score of +58 in Sept 2022.
- Continued delivery of our Thriving Byker Strategy with Phase 2 focused on the themes of pride in your area, health and wellbeing, income maximisation, training and employment and cleaner, greener and safer neighbourhoods.
- Progressed with our first new-build site of 24 homes, we expect to be on site in April 2023.
- Worked as a team in times of crisis: In December 2021 there were significant issues with the district heating system, Karbon, BCT and Newcastle Council worked together to ensure customers were safe and warm.



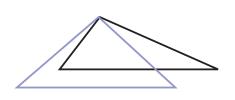


## 54N<sup>o</sup>rth homes

- In December formal Transfer of Engagement occurred between York Housing Association and Leeds and Yorkshire Housing Association
- They have combined to create a 3,000 home regional subsidiary of the Karbon Group -54North Homes.

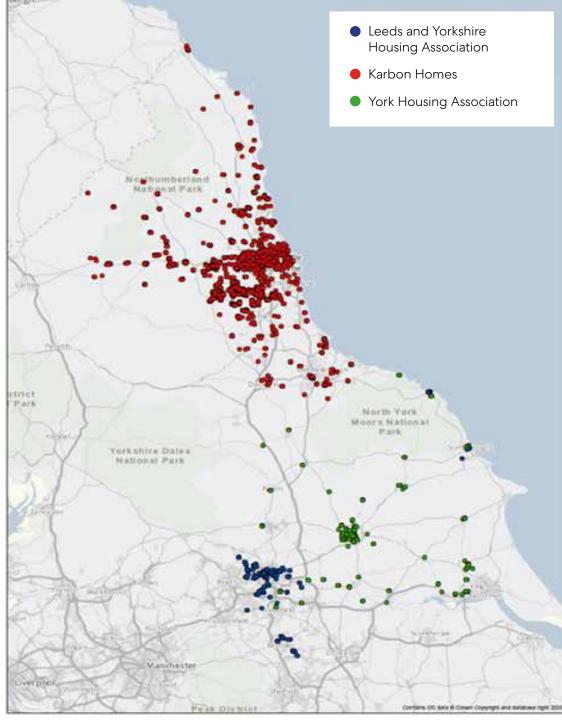
#### Advantages:

- Strong base close to its customers
- Economies of scale
- Improved placeshaping and social value potential with key stakeholders
- £1.9m of efficiencies over first five years
- Resilience improvements (recruitment, retention, asset investment and repairs programmes etc).





#### **PROPERTY LOCATIONS**







# 2. Operational performance



## **Operating model**

Our strategy is to strive for excellence across our services. They will be locally responsive, easy to access and personalised where possible.

As we move into the third year of our 'Stronger Foundations Strategy 2021-26', housing continues to have a huge role to play in our communities. Our strategic aims continue to be focused on 'Homes', 'Customer' and 'Place' and are supported by our 'Enablers'.





We benchmark our performance using Housemark and the Sector Scorecard. We have included the headline indicators we report internally below.

The KPI's listed below display our Karbon Homes (association) 2022/23 target and YTD performance to November 2022.



### **Operational performance**

- Despite very challenging circumstances, rent collection and arrears performance has remained strong.
- Our Empty Homes Project has been very successful too, bringing void rental losses below the prior year figure and re-let times within target. This has also been helped by our performance on standard repairs days.
- However, there have been pressures on our internal resources and materials suppliers which has lead to back-logs of compliance works or some major repairs. We continue to focus on 100% compliance targets, with any shortfalls on these typically due to access issues with a small number of homes.

#### Karbon Homes (Association Performance Benchmarking

Rent collected against rent de

Current rent arrears (Universal net housing benefit as percen

Void rent loss as percentage o

Average re-let time (Housema

Benefit income achieved for c

Responsive repairs completed

Appointments made and kep

Average number of calendar

Average number of calendar

Average cost of responsive rep

Homes meeting Decent Hom

Gas servicing completed agai

Customers very and fairly satis



n): g %	Measure	YTD Nov 2022	Target 22/23	FY 21/22
lebit	%	99.2	100.0	99.5
al Credit customers) entage of rent debit	%	3.0	9.0	7.8
of annual rent debit rolling 12 months)	%	1.7	1.6	1.8
nark Standard)	Days	42.8	48.0	49.8
customers	£	2.5m	4.0m	4.5m
ed to target date	%	95.2	96.0	95.9
pt	%	97.8	98.0	98.1
r days to complete standard void repairs (routine)	Days	8.9	12	9.7
r days to complete standard void repairs (major)	Days	36.7	30	29.8
epairs	£	152.9	149.8	149.5
mes Standard	%	100	100	100
ainst service plan	%	99.9	100.0	99.7
tisfied with responsive repairs	%	92.6	91.0	91.2



### Health and safety

Compliance related spend for next three years being maintained at c. £11m p/a.

Damp and mould - robust systems already in place to proactively deal with any issues. Sharing learning and best practice with others in the sector.

For the next five years, increased fire safety spend to c.£5m p/a. The Building and Customer Safety Project Team advise our board and committees on the strategic direction of fire/building safety.



100% of homes at Decent Homes Standard.




Fire safety – robust response to Building and Fire Safety Bills based on holistic risk of a building, not just height.

Target 100% compliance on all statutory measures (gas, electric, legionella, asbestos etc).



### **Delivering excellent service to our customers**



Making sure the customer voice is heard



**Increase transparency** and visibility through our resident engagement framework



Using data-led customer insight to personalise our service



**Regularly measure** our performance





Case study: **New Start:** Levelling up the workforce As a social housing provider, economic policy, the cost of living, and employment levels have a massive impact on our organisation and our customers. Exploring what role housing can play to make the system work is a core aim of ours.

We decided to prioritise people whose employment has been affected by the pandemic. New Start allowed us to create new posts for local people.

"We have never come across a more thorough and integrated socioeconomic development approach for disadvantaged areas." Independent assessor











# 3. Development and assets



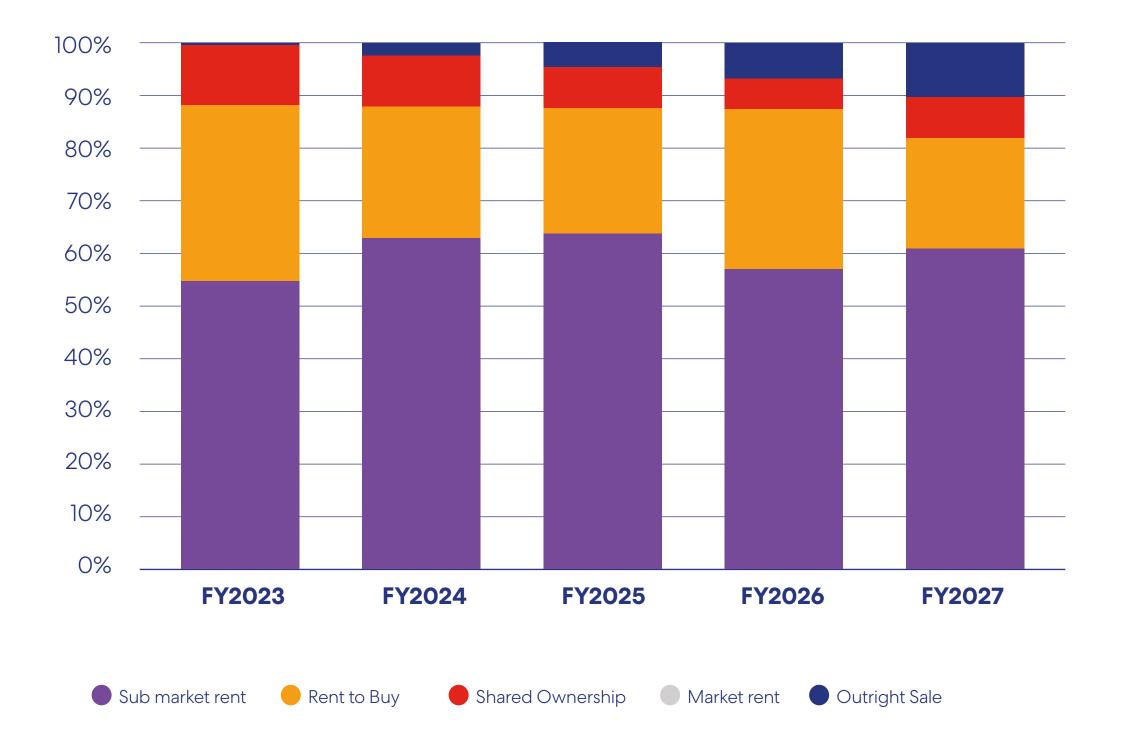
### **Development strategy**

Karbon Homes Group	Actual	Actual	Actual	Actual	Forecast	Business Plan	Business Plan	Business Plan	Business Plan
	2018/19	2019/20	2020/21	2021/22	2022/23	2023/24	2024/25	2025/26	2026/27
New homes completed	430	534	447	463	650	870	671	657	623

- Since our Strategic Partner (SP) Status with Homes England began in September 2021, we've already successfully claimed £22m of grant for sites underway
- Our SP bid was for 2,200 homes over the period to 2027/28, attracting grants of £131.5m
- This strengthens our aim for building 600 new homes per year
- Our focus remains on core social and affordable housing with modest amounts of commercial activity to help cross-subsidise social projects
- Our first Joint Venture: A 50 unit scheme in North Shields is now complete and a huge success.



### Annual development programme mix





### **Modern methods of construction - in practice...**



#### Insulated concrete formwork (ICF) Station Manor, Hartlepool



Light Gauge Steel College Grange, Sunderland



**Off-site volumetric construction (HUSK)** Parkside, Stanley



**Off-site volumetric construction (llke)** Central Park, Darlington



**Timber frame construction** Field Lane, Selby



### Future Homes at The Helix, Newcastle upon Tyne



Strategic mixed-use site (former S&N Brewery): delivering public/private sector development including offices, university buildings - promoting research and innovation

Partners include: L&G, Future Homes Alliance, Newcastle City Council and University, Homes England

Units: 66 units in three blocks, over six-seven storeys

Tenures: Social rent and rent to buy

House types: 1 and 2-bed apartments, 2-bed and 4-bed townhouses

Design: Concrete and steel frame, demonstrator units trialling new components, flexible living space, dual aspect floor to ceiling windows, glazed balconies, links to district heating system, green roofs, high quality public realm.

Cost: £19.7m with £6.2m grant

**Contractor:** Tolent Construction

Programme: Start on site Q1-Q2 2023 Completion on a phased basis from 2024



## Seaham Garden Village, County Durham

One of first new Garden Villages in UK - residential, commercial and school

1,500 new mixed tenure homes 50% market sale – Taylor Wimpey and Miller Homes 50% affordable rent/sale – Karbon

Units: 750 affordable homes - 600 grant-funded, 150 non-grant funded

Tenures: Rent to Buy Affordable Rent (general/specialist)

Accommodation: Family houses - 2, 3 and 4-bed Extra Care apartments Specialist/supported apartments

Design: SGV code, 100% Nationally Described Space Standard (NDSS), Modern Methods of Constriction (MMC) and enhanced energy standards/ mine water heating

Cost: £131.7m with £38.4m grant

**Contractor:** Tolent Living

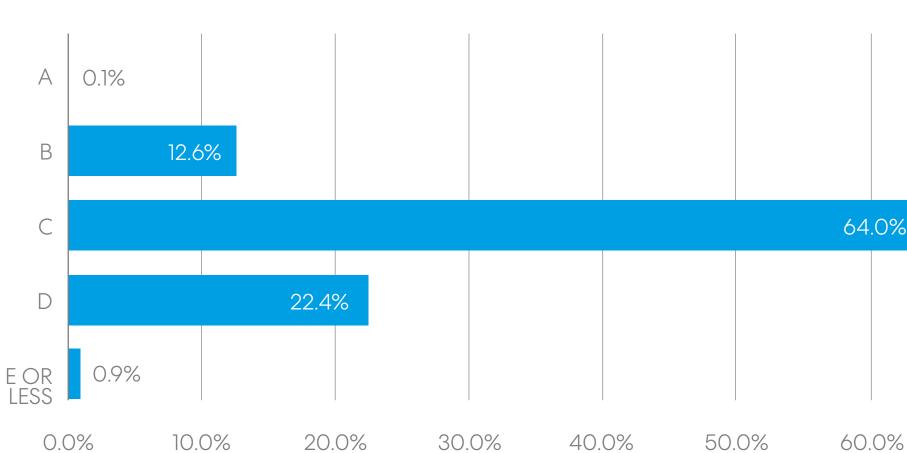
Programme: Start 2023, 8-10-year delivery






### Capital investment, EPC and ESG

- $\cdot$  Over the next four years we plan to invest £331m in improving our existing homes
- We set aside £20m at the beginning of 2021/22, specifically targeted to EPC upgrades in the period to 2030
- Our work to date as seen us win 'Landlord of the Year' at the North East Energy Efficiency Awards
- During the last 12 months, we have made over 1,300 energy improvement actions, meaning almost 77% of our homes are now rated at EPC C or better (2020/21: 69%).



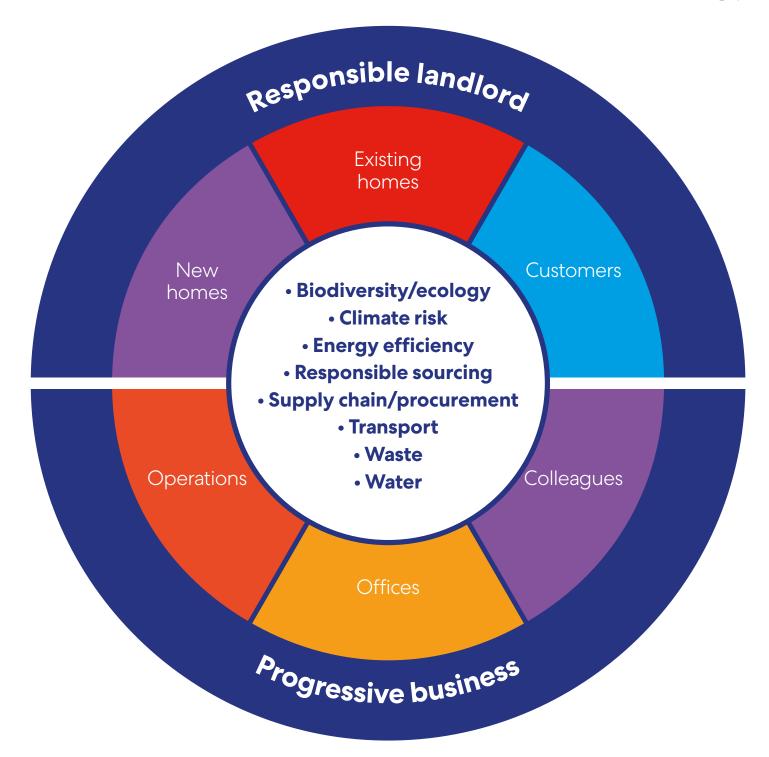
#### **Current Homes : EPC Ratings**





70.0% 80.0%

### Our Response to Climate Change project forms the backbone of our environmental strategy



- Through annual SHIFT assessments and our ESG reports, we will continue to demonstrate performance improvements
- Improving our data across these areas is a key focus of the strategy.



## 4. Financial performance



Metric		19/20 Actual	20/21 Actual	21/22 Actual	22/23 FFR	23/24 FFR	24/25 FFR	25/26 FFR	26/27 FFR
SH as % of Turnover*	%	86.9%	84.5%	87.0%	90.0%	89.4%	91.5%	89.0%	87.8%
SH Core EBITDA margin*	%	37.2%	38.1%	37.2%	36.7%	38.1%	40.6%	40.4%	40.5%
EBITDA Margin	%	38.6%	40.4%	39.8%	38.7%	39.5%	41.4%	41.7%	42.0%
EBITDA MRI Margin	%	30.8%	30.5%	26.7%	22.4%	22.3%	21.6%	23.6%	23.3%
Debt to EBITDA MRI	X	9.3x	11.5x	12.0x	13.5x	13.0x	13.3x	12.0x	13.1x
Gearing (RSH definition)	%	38.3%	35.8%	34.5%	38.2%	39.2%	39.1%	38.8%	40.6%
EBITDA MRI ICR	%	227.4%	213.2%	195.7%	183.2%	209.3%	200.0%	225.0%	216.8%
Capitalised Major Repairs	£m	10.6	14.0	20.3	25.9	30.7	37.9	37.7	41.0
Development – completions**	#	534	447	463	650**	870	671	657	623

\* Excludes surplus from first tranche shared ownership and outright sales \*\*Updated forecast for 2022-23





£m	19/20 Actual	20/21 Actual	21/22 Actual	22/23 FFR	23/24 FFR	24/25 FFR	25/26 FFR	26/27 FFR
SH Core turnover	113.2	114.6	128.5	136.5	153.7	168.4	178.1	185.6
Sales and other turnover	22.7	27.8	26.7	22.1	25.4	22.8	29.9	33.9
Turnover	135.9	142.4	155.2	158.6	179.1	191.2	208.0	219.5
Cost of sales and other op. costs	(17.7)	(20.6)	(17.8)	(12.7)	(16.4)	(14.8)	(20.1)	(23.4)
SH Core operating costs	(83.9)	(84.8)	(97.2)	(104.7)	(112.5)	(118.2)	(127.2)	(132.6)
SH Core operating surplus	23.9	29.8	31.3	31.8	41.2	50.2	50.9	53.0
Operating surplus	34.3	37.0	40.2	41.2	50.2	58.2	60.7	63.5
Surplus on disposals	4.3	1.6	3.8	1.9	1.9	2.1	2.5	2.6
Net interest cost	(16.8)	(19.2)	(19.6)	(18.3)	(18.4)	(20.4)	(21.3)	(22.7)
Tax and other	0.3	2.7	11.3	-	(0.3)	(0.2)	(0.3)	(0.3)
Surplus	22.1	22.1	35.7	24.8	33.5	39.6	41.6	43.1

\*2021/22 actual includes £8.5m of negative goodwill





### **Unaudited YTD: September 2022**

£m	Sept 2022 Actual	Sept 2021 Actual
Turnover	81.0	76.6
Operating surplus	22.7	24.9
Surplus before tax	13.7	15.4

Group surpluses are still currently forecasted to be close to budget of £24m by the end of the financial year •



Source: Metrics from Karbon Homes unaudited Group Management Accounts and Performance Reports, September 2022

#### **Operating margins slightly lower this year: 26.9% September 2022 (30.7%: September 2021)**

#### Key movements on our income have been:

- £5.5m additional income from newly built properties of the prior year, rent increases at CPI+1% and improvements in empty homes turnaround performance
- £1.5m less in income from outright sales and shared ownership staircasing compared to last year.

#### Key movements in costs have been:

- £1.5m additional direct costs associated with repairs to the district heating system (DHS) on our Byker estate
- £430k in additional staffing or subcontractor costs.

#### **Forecasted year end position to 31 March 2023:**



# 5. Funding and treasury





### **Treasury overview**

#### **Treasury:**

karbon

homes

- 96% of our currently drawn debt is at fixed rates of interest
- Security in place to draw on all £569m available facilities up to full utilisation
- Cash and instant access holdings of £51m at September 2022
- Deposits of £56m at September 2022
- Currently have unencumbered stock worth £293m, and excess or trustee held loan security of £250m, giving total of £543m to fund new borrowings
- Of the £105m in RCF facilities, £55m expire in the next 12-15 months (with a request out for indicative terms), with the remaining £50m in place until May 2025.

#### **Financial plan and funding:**

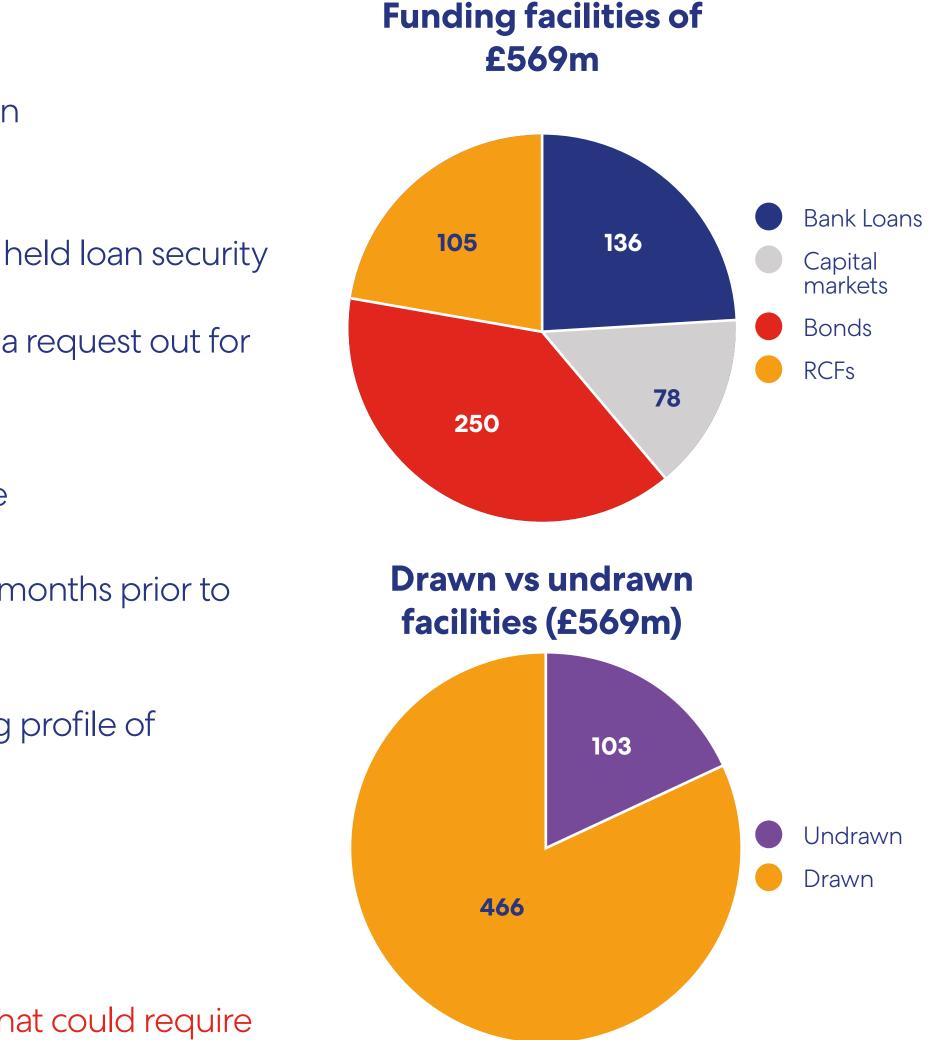
- The 2023/24 budget and business plan is currently in development phase
- Karbon Treasury Committee: re-constituted by Board in September 2022
- Karbon's Golden Rules outline new liquidity should be sourced at least 12 months prior to need plus a new 'sources v. uses' liquidity target has been set recently
- Treasury have been working with the board on strategy for 2023/24
- Karbon draft budget and financial plans 23/24 suggest new 'base' funding profile of (cumulatively):

£80m (by March 2025) £146m (by March 2026) £206m (by March 2027) £333m (by March 2028)

(first elements due July 2024)

BUT, we have two specific stock acquisition projects that could require additional funding of c.£90m in March-June 2023 too.

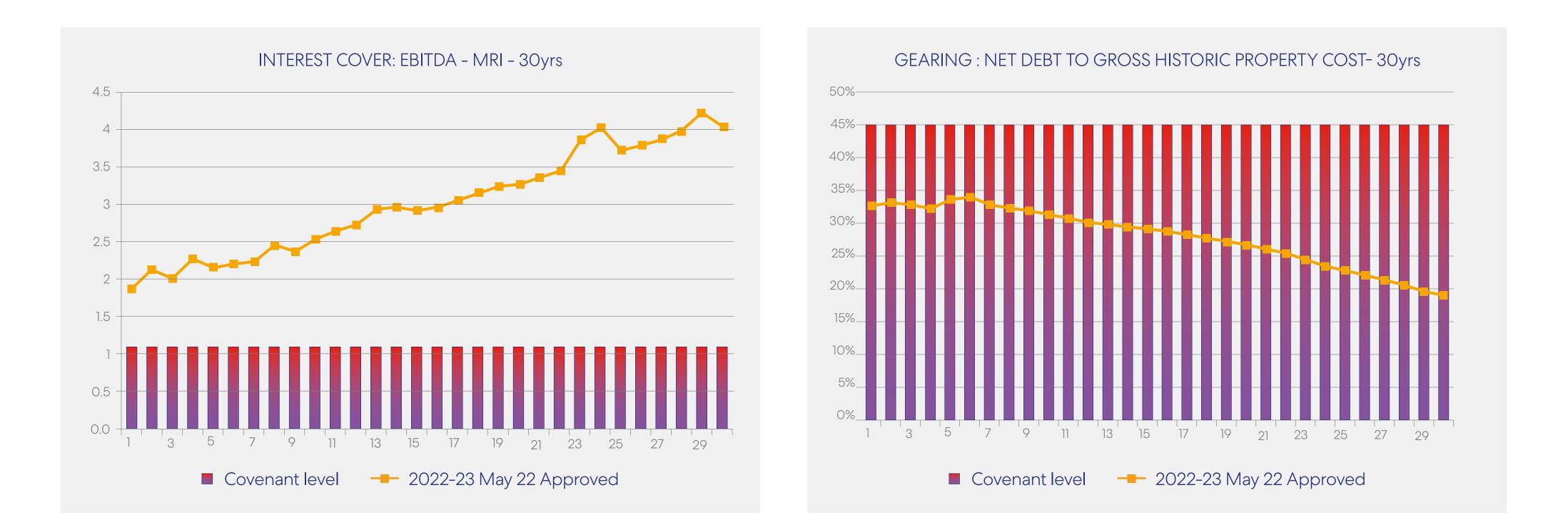
Source: Metrics from Karbon Homes unaudited Group Management Accounts and Performance Reports, September 2022





## 30 year financial plan covenants

Our currently approved 30 year financial plan for 2022/23 shows healthy levels of compliance headroom with our two key banking loan covenants of Interest Cover and Gearing.



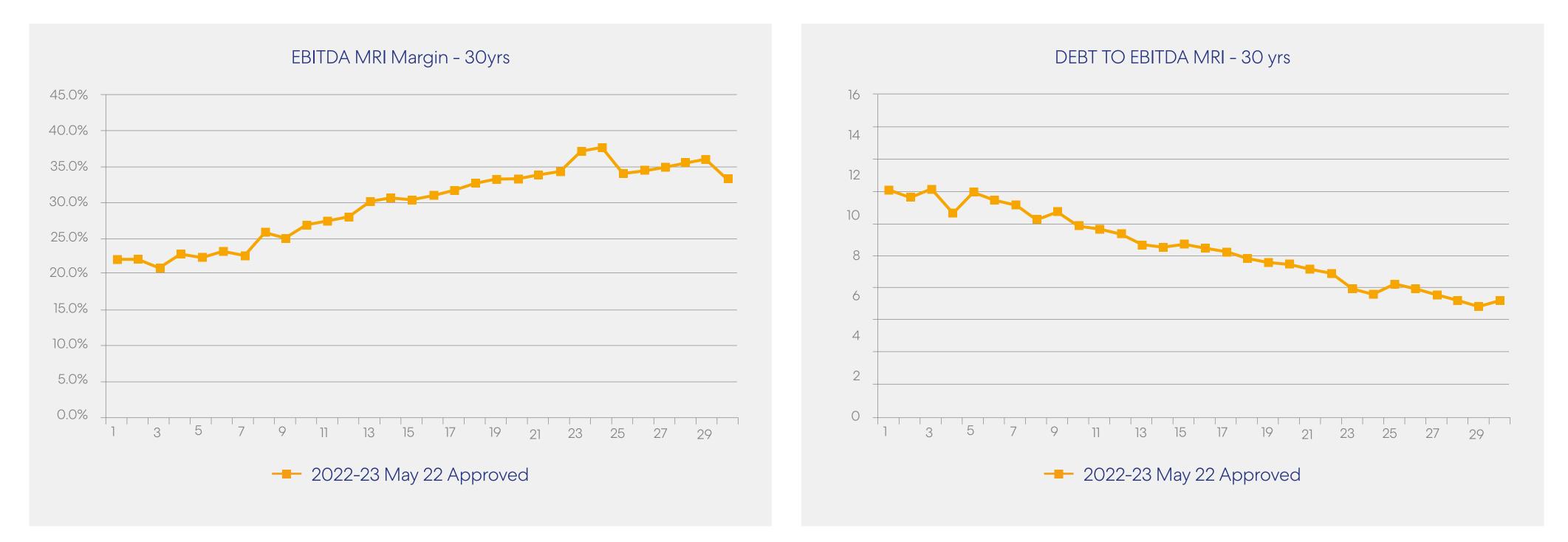


Source: Metrics from Karbon Homes' 2022/23 FFR submission to the Regulator of Social Housing (RSH) in June 2022



## **30 year financial plan and our credit rating**

Since receiving our S&P rating, we have tracked our performance against other stakeholder metrics, such as EBITDA MRI Margin and Debt to EBITDA MRI.



- Our shadow rating model is used extensively by our Board in strategic modelling
- Our aim is to maintain our A rating.



Source: Metrics from Karbon Homes' 2022/23 FFR submission to the Regulator of Social Housing (RSH) in June 2022



## **Credit highlights**

#### 1. Credit profile

Strong investment grade (A rated, S&P), c. 30,000 homes, regionally focussed housing association, with a deep rooted history in local communities

#### 2. Merger track record

Proven track record of successful merger and stock acquisition integration, with sustained financial performance

#### 3. Development focus on social housing

Low risk business model with core social housing strategy. Turnover from social housing lettings represents 87% of total turnover

#### 4. Robust financial metrics

Strong operating margins, high income generation and low levels of gearing

#### **5. Excellent governance**

Skilled and experienced Board, reflected in consistent G1/V1 rating (stability check 11th Jan 2023)

6. Strong ESG foundations - Committed to achieving EPC Band C across existing homes by 2030. Two years of reporting ESG metrics using the Sustainability Reporting Standard for Social Housing





Source: Metrics from Karbon Homes unaudited 6 monthly results for the period ended 30 Sept 2022. \*Overall operating margin, excluding asset sales. \*\* Regulator of Social Housing (RSH) gearing definition







## Any questions?

